pLenti-RFP-Puro Lentiviral Control Vector

CATALOG NUMBER: LTV-403 STORAGE: -80°C

QUANTITY AND CONCENTRATION: 100 μL of bacterial glycerol stock

Background

Lentivirus vector based on the human immunodeficiency virus-1 (HIV-1) has become a promising vector for gene transfer studies. The advantageous feature of lentivirus vector is the ability of gene transfer and integration into dividing and non-dividing cells. The pseudotyped envelope with vesicular stomatitis virus envelope G (VSV-G) protein broadens the target cell range. Lentiviral vectors have been shown to deliver genes to neurons, lymphocytes and macrophages, cell types that previous retrovirus vectors could not be used. Lentiviral vectors have also proven to be effective in transducing brain, liver, muscle, and retina *in vivo* without toxicity or immune responses. Recently, the lentivirus system is widely used to integrate siRNA efficiently in a wide variety of cell lines and primary cells both *in vitro* and *in vivo*.

Lentivirus particles are produced from 293T cells through transient transfection of plasmids that encode for the components of the virion. Due to safety concerns regarding the infectious nature of HIV-1, recent lentiviral packaging systems have separated the viral components into 3 or 4 plasmids. However, these systems still present a small chance of generating replication-competent lentivirus upon recombination. In addition, most commercial lentiviral packaging systems provide plasmids containing the viral structure proteins in a premixed formulation, making it nearly impossible to optimize the ratio of the various plasmids for your particular experiment and host cell.

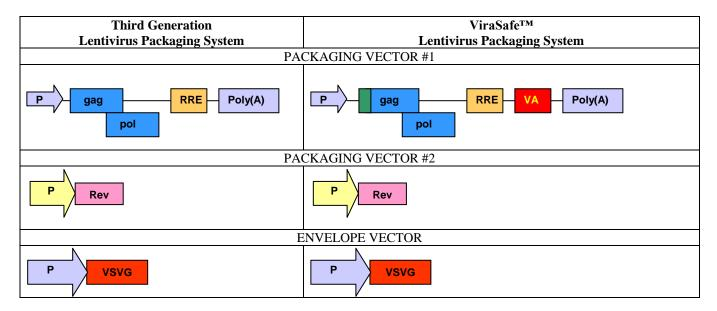
Lentiviral supernatant can be produced by cotransfecting 293T cells (Cat.# LTV-100) with pLenti-RFP-Puro and a lentivirus packaging mix such as Cell Biolabs' ViraSafeTM Lentiviral Packaging System (Cat. # VPK-206). Supernatants can be used directly or purified/concentrated if needed. For long term storage, store supernatant at -80°C in aliquots. The resulting control virus can also be used to generate RFP and puromycin stable cell lines, and stable clones can be selected by either red fluorescence sorting or puromycin resistance.

Related Products

- 1. VPK-205: ViraSafe™ Lentiviral Packaging System, Ecotropic
- 2. VPK-206: ViraSafeTM Lentiviral Packaging System, Pantropic
- 3. VPK-107: QuickTiterTM Lentivirus Titer Kit (Lentivirus-Associated HIV p24)
- 4. LTV-200: ViraDuctin™ Lentivirus Transduction Kit



Unique Elements of the ViraSafeTM Lentivirus Packaging System (sold separately)



Vector Name	Element	Name	Benefits compared to 3 rd Generation System
Name		_	
ELEMENTS ADDED			
Packaging Vector #1		Codon Wobble	Increased safety: reduces sequence homology
	VA	Adenovirus VA	Increased viral titer

Safety Considerations

Remember that you will be working with samples containing infectious virus. Follow the recommended NIH guidelines for all materials containing BSL-2 organisms. The ViraSafeTM Universal Lentiviral Expression System is designed to minimize the chance of generating replication-competent lentivirus, but precautions should still be taken to avoid direct contact with viral supernatants.



pLenti-RFP-PuroVector

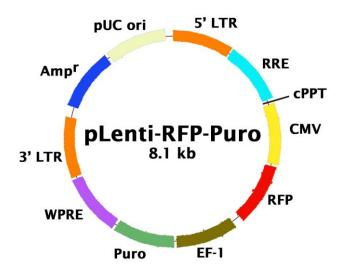


Figure 1: pLenti-RFP-Puro Lentiviral Control Vector

Lentivirus Production

- 1. One day before transfection, plate sufficient 293T cells or 293LTV cells (cat.# LTV-100) to achieve 70-80% confluence on the day of transfection.
- 2. Transfect cells by Calcium Phosphate or other transfection reagents.

Note: We suggest transfecting cells with FuGENE® Transfection Reagent (Roche Applied Science) or LipofectamineTM Plus (Invitrogen). We recommend the ratio of vectors at 3:1:1:1 (pLenti: pCMV-VSV-G:pRSV-REV:pCgpV).

- 3. Harvest lentiviral supernatant 36-72 hours after transfection. Supernatant can be harvested 2 or 3 times, every 12 hours. Keep it at 4°C over the collecting period.
- 4. Pool the collected supernatants, centrifuge 5 minutes at 1500 rpm to remove cell debris and filtrate on $0.22 \mu m$.
- 5. Supernatants can be used directly or purified/concentrated if needed. For long term storage, store supernatant at -80°C in aliquots.

Post-Packaging Considerations

Packaging your lentivirus is only the first step to ensuring successful expression of your gene. The following steps should be considered prior to infection of your host cell:

1. **Concentration and purification of your lentivirus**: Because of the latent nature of lentivirus, it is imperative that your virus be highly concentrated before infecting your host cell. Also, impurities from your viral supernatant can decrease the efficiency of infection. We recommend



using Cell Biolabs' ViraBindTM Lentivirus Concentration and Purification Kit (Catalog # VPK-090).

- 2. **Measure the titer of your lentivirus**: This is an important step to ensure consistent viral transduction into your host cell. However, QPCR or stable clone counting can take as much as 1-2 weeks to perform. Traditional p24 ELISA kits can greatly overestimate your lentiviral titer. Our advanced p24 ELISA, QuickTiterTM Lentivirus Titer Kit (Catalog # VPK-107), uses exclusive technology that eliminates free p24 from your supernatant, giving you much more accurate lentiviral titers. Results are obtained in 6-18 hours.
- 3. Use transduction reagents to increase infection efficiency: Many cells are difficult to infect with lentivirus, and without supplemental reagents transduction efficiencies can be low. Reagents such as Polybrene® can help, but are often insufficient. Cell Biolabs' proprietary reagents in our ViraDuctinTM Lentivirus Transduction Kit (Catalog # LTV-200) form a super-complex with your virus to increase transduction efficiencies by promoting virus and cell interaction.

Example of Results

The following figure demonstrates typical results seen with Cell Biolabs pLenti-RFP-Puro lentiviral control vector. One should use the data below for reference only.

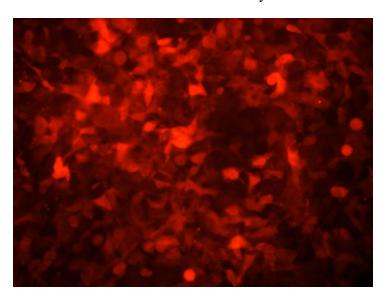


Figure 2: RFP Expression in 293 cells: Lentiviral supernatant is produced by cotransfecting 293T cells (Cat.# LTV-100) with pLenti-RFP-Puro and ViraSafeTM Lentiviral Packaging System (Cat. # VPK-206). 293AD (Cat.# AD-100) cells are seeded at 100,000 cells/well in a 6-well plate overnight. Cells were infected with GFP lentivirus in the presence of 8 μg/mL Polybrene for 72 hrs.

References

- 1. Chen, M. et al. (2002). *Nature Genetics* **32(4)**: 670-675.
- 2. Naldini, L., U. Blomer, P. Gallay, D. Ory, R. Mulligan, F. H. Gage, I. M. Verma, and D. Trono (1996) *Science* **272**:263-267.



- 3. Verma, I. M., and N. Somia (1997) *Nature* **389**:239-242
- 4. Kahl C. A., Marsh J., Fyffe J., Sanders D. A., and K. Cornetta (2004) J Virol. 78:1421-30.
- 5. White S. M., Renda M., Nam N. Y., Klimatcheva E., Zhu Y., Fisk J., Halterman M., Rimel B. J., Federoff H., Pandya S., Rosenblatt J. D., and V. Planelles (1999) *J Virol.* **73**:2832-40.
- 6. Kafri T., van Praag H., Ouyang L., Gage F. H., and I. M. Verma (1999) *J Virol.* **73**:576-84.

Notice to Purchaser

This product is sold for research and development purposes only and is not to be incorporated into products for resale without written permission from Cell Biolabs. The patented technology is covered by a license from University of Southern California. By the use of this product you accept the terms and conditions of all applicable Limited Use Label Licenses. You may contact our Business Development department at busdev@cellbiolabs.com for information on sublicensing this technology.

Warranty

These products are warranted to perform as described in their labeling and in Cell Biolabs literature when used in accordance with their instructions. THERE ARE NO WARRANTIES THAT EXTEND BEYOND THIS EXPRESSED WARRANTY AND CELL BIOLABS DISCLAIMS ANY IMPLIED WARRANTY OF MERCHANTABILITY OR WARRANTY OF FITNESS FOR PARTICULAR PURPOSE. CELL BIOLABS 's sole obligation and purchaser's exclusive remedy for breach of this warranty shall be, at the option of CELL BIOLABS, to repair or replace the products. In no event shall CELL BIOLABS be liable for any proximate, incidental or consequential damages in connection with the products.

This product is for RESEARCH USE ONLY; not for use in diagnostic procedures.

Contact Information

Cell Biolabs, Inc. 7758 Arjons Drive San Diego, CA 92126

Worldwide: +1 858-271-6500 USA Toll-Free: 1-888-CBL-0505 E-mail: tech@cellbiolabs.com

www.cellbiolabs.com

©2009-2020: Cell Biolabs, Inc. - All rights reserved. No part of these works may be reproduced in any form without permissions in writing.

