


DATASHEET

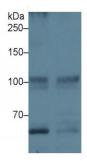
Abbexa Ltd, Innovation Centre, Cambridge Science Park, Cambridge, CB4 0EY, UK Telephone: +44 (0) 1223 755950 - Fax: +44 (0) 1223 755951 - E-Mail: info@abbexa.com

Inter Alpha-Globulin Inhibitor H5 (ITIH5) Antibody

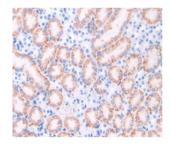
Catalogue No.:abx103610



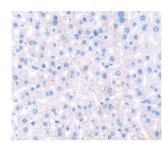
Western blot analysis of recombinant Mouse ITIH5.



Western blot analysis of Mouse Kidney Tissue (left) and Mouse Heart Tissue (right).



IHC-P analysis of Mouse Kidney Tissue, with DAB staining.



IHC-P analysis of Mouse Liver Tissue, with DAB staining.

Polyclonal Antibody to Inter Alpha-Globulin Inhibitor H5 (ITIH5).

Target: Inter Alpha-Globulin Inhibitor H5 (ITIH5)

Reactivity: Mouse

Host: Rabbit



DATASHEET

Abbexa Ltd, Innovation Centre, Cambridge Science Park, Cambridge, CB4 0EY, UK Telephone: +44 (0) 1223 755950 - Fax: +44 (0) 1223 755951 - E-Mail: info@abbexa.com

Clonality: Polyclonal

Tested Applications: WB, IHC, IF/ICC, IP

Recommended dilutions: WB: 0.5-2 μg/ml, IHC: 5-20 μg/ml, ICC: 5-20 μg/ml. Optimal dilutions/concentrations should be

determined by the end user.

Immunogen: Recombinant ITIH5 (Asp569-Gln737) expressed in E. coli.

Purification: Antigen-specific affinity chromatography followed by Protein A affinity chromatography.

Form: Liquid

Conjugation: Unconjugated

Storage: Store at 4 °C for frequent use. Aliquot and store at -20 °C for one year. Avoid repeated freeze/thaw

cycles.

Swiss Prot: Q8BJD1

Buffer: PBS, pH 7.4, containing 0.02% NaN3, 50% glycerol.

Note: This product is for research use only.