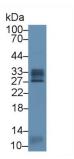





Abbexa Ltd, Innovation Centre, Cambridge Science Park, Cambridge, CB4 0EY, UK Telephone: +44 (0) 1223 755950 - Fax: +44 (0) 1223 755951 - E-Mail: info@abbexa.com

C-Type Lectin Domain Family 13, Member A (CLEC13A) Antibody

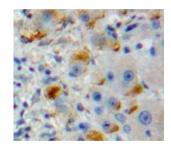
Catalogue No.:abx104272



Western blot analysis of Human Lung lysate, using Human CLEC13A Antibody (2 μg/ml) and HRP-conjugated Goat Anti-Rabbit antibody (abx400043, 0.2 μg/ml).



Western blot analysis of the recombinant protein.



IHC-P analysis of Liver tissue, with DAB staining.

Polyclonal Antibody to C-Type Lectin Domain Family 13, Member A (CLEC13A).

Target: C-Type Lectin Domain Family 13, Member A (CLEC13A)

Reactivity: Human

Host: Rabbit

Clonality: Polyclonal

Tested Applications: WB, IHC, IF/ICC, IP

Recommended dilutions: Optimal dilutions/concentrations should be determined by the end user.

Immunogen: CLEC13A (Asp23-Asp232)



DATASHEET

Abbexa Ltd, Innovation Centre, Cambridge Science Park, Cambridge, CB4 0EY, UK Telephone: +44 (0) 1223 755950 - Fax: +44 (0) 1223 755951 - E-Mail: info@abbexa.com

Purification: Antigen-specific affinity chromatography followed by Protein A affinity chromatography.

Form: Liquid

Conjugation: Unconjugated

Storage: Store at 4 °C for frequent use. Aliquot and store at -20 °C for one year. Avoid repeated freeze/thaw

cycles.

Buffer: PBS, pH 7.4, containing 0.02% NaN3, 50% glycerol.

Note: This product is for research use only.