


Abbexa Ltd, Innovation Centre, Cambridge Science Park, Cambridge, CB4 0EY, UK Telephone: +44 (0) 1223 755950 - Fax: +44 (0) 1223 755951 - E-Mail: info@abbexa.com

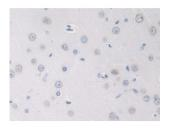
Glial Cell Line Derived Neurotrophic Factor (GDNF) Antibody

DATASHEET

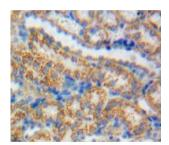
Catalogue No.:abx104279



Western blot analysis of the recombinant protein.



IHC-P analysis of Rat Cerebrum Tissue, with DAB staining.



IHC-P analysis of Kidney tissue, with DAB staining.

Polyclonal Antibody to Glial Cell Line Derived Neurotrophic Factor (GDNF).

Target:	Glial Cell Line Derived Neurotrophic Factor (GDNF)
Reactivity:	Rat
Host:	Rabbit
Clonality:	Polyclonal
Tested Applications:	WB, IHC, IF/ICC, IP
Recommended dilutions:	Optimal dilutions/concentrations should be determined by the end user.
Immunogen:	GDNF (Ser78-Ile211)

abbexa 🍊



Abbexa Ltd, Innovation Centre, Cambridge Science Park, Cambridge, CB4 0EY, UK Telephone: +44 (0) 1223 755950 - Fax: +44 (0) 1223 755951 - E-Mail: info@abbexa.com

Purification:	Antigen-specific affinity chromatography followed by Protein A affinity chromatography.
Form:	Liquid
Conjugation:	Unconjugated
Storage:	Store at 4 °C for frequent use. Aliquot and store at -20 °C for one year. Avoid repeated freeze/thaw cycles.
Swiss Prot:	<u>Q07731</u>
Buffer:	PBS, pH 7.4, containing 0.02% NaN3, 50% glycerol.
Note:	This product is for research use only.