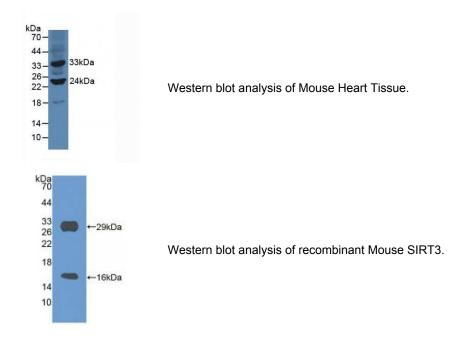


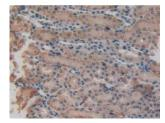
Abbexa Ltd, Innovation Centre, Cambridge Science Park, Cambridge, CB4 0EY, UK Telephone: +44 (0) 1223 755950 - Fax: +44 (0) 1223 755951 - E-Mail: info@abbexa.com

## DATASHEET

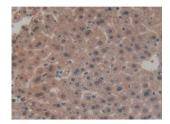
## Sirtuin 3 (SIRT3) Antibody

Catalogue No.:abx129703





IHC-P analysis of Mouse Kidney Tissue, with DAB staining.



IHC-P analysis of Mouse Liver Tissue, with DAB staining.

Sirtuin 3 Antibody is a Rabbit Polyclonal antibody against Sirtuin 3.

Target: Sirtuin 3 (SIRT3)

Reactivity: Mouse

Host: Rabbit

## abbexa 🍊

## DATASHEET

Abbexa Ltd, Innovation Centre, Cambridge Science Park, Cambridge, CB4 0EY, UK Telephone: +44 (0) 1223 755950 - Fax: +44 (0) 1223 755951 - E-Mail: info@abbexa.com

Clonality:	Polyclonal
Tested Applications:	WB, IHC, IF/ICC, IP
Recommended dilutions	: Optimal dilutions/concentrations should be determined by the end user.
Immunogen:	SIRT3 (Gly5-Arg257)
Purification:	Antigen-specific affinity chromatography followed by Protein A affinity chromatography.
Form:	Liquid
Conjugation:	Unconjugated
Storage:	Store at 4 °C for frequent use. Aliquot and store at -20 °C for one year. Avoid repeated freeze/thaw cycles.
Swiss Prot:	<u>Q8R104</u>
Buffer:	0.01 M PBS, pH 7.4, containing 0.05% Proclin-300, 50% glycerol.
Note:	This product is for research use only.