

HMGIY / HMGA1 Antibody Goat Polyclonal Antibody Catalog # ALS13110

Specification

HMGIY / HMGA1 Antibody - Product Information

Application IHC, WB **Primary Accession** P17096

Reactivity Human, Mouse,

Rat, Rabbit,

Hamster, Monkey, Pig, Horse, Dog

Goat

Host Clonality **Polyclonal** Calculated MW 12kDa KDa

HMGIY / HMGA1 Antibody - Additional Information

Gene ID 3159

Other Names

High mobility group protein HMG-I/HMG-Y, HMG-I(Y), High mobility group AT-hook protein 1, High mobility group protein A1, High mobility group protein R, HMGA1, **HMGIY**

Target/Specificity

Human HMGA1. This antibody is expected to recognize reported isoforms a (NP_665906.1, NP_665908.1, NP_665911.1) and b (NP_002122.1, NP 665910.1, NP 665912.1). This antibody is not expected to cross-react with HMGA2.

Reconstitution & Storage

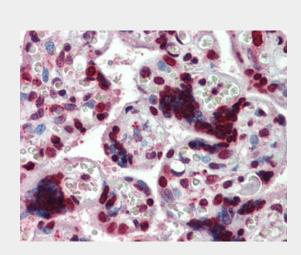
Store at -20°C. Minimize freezing and thawing.

Precautions

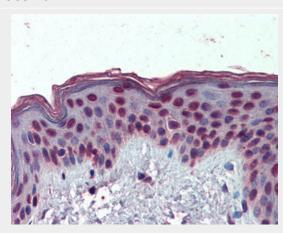
HMGIY / HMGA1 Antibody is for research use only and not for use in diagnostic or therapeutic procedures.

HMGIY / HMGA1 Antibody - Protein Information


Name HMGA1



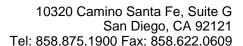
Anti-HMGA1 antibody IHC of human placenta.



Anti-HMGA1 antibody IHC of human skin.



Staining (0.5 ug/ml) of Human Pancreas





Synonyms HMGIY

Function

HMG-I/Y bind preferentially to the minor groove of A+T rich regions in double-stranded DNA. It is suggested that these proteins could function in nucleosome phasing and in the 3'-end processing of mRNA transcripts. They are also involved in the transcription regulation of genes containing, or in close proximity to A+T-rich regions.

Cellular Location

Nucleus. Chromosome.

HMGIY / HMGA1 Antibody - Protocols

Provided below are standard protocols that you may find useful for product applications.

- Western Blot
- Blocking Peptides
- Dot Blot
- <u>Immunohistochemistry</u>
- Immunofluorescence
- <u>Immunoprecipitation</u>
- Flow Cytomety
- Cell Culture

lysate (35 ug protein in RIPA buffer) with (B) and...

HMGIY / HMGA1 Antibody - Background

HMG-I/Y bind preferentially to the minor groove of A+T rich regions in double-stranded DNA. It is suggested that these proteins could function in nucleosome phasing and in the 3'-end processing of mRNA transcripts. They are also involved in the transcription regulation of genes containing, or in close proximity to A+T-rich regions.

HMGIY / HMGA1 Antibody - References

Eckner R., et al. Nucleic Acids Res. 17:5947-5959(1989).
Johnson K.R., et al. Mol. Cell. Biol. 9:2114-2123(1989).
Friedmann M., et al. Nucleic Acids Res. 21:4259-4267(1993).
Nagpal S., et al. J. Biol. Chem. 274:22563-22568(1999).
Mungall A.J., et al. Nature 425:805-811(2003).