





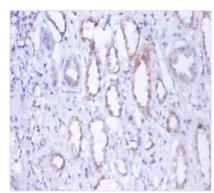






MYH9 Antibody

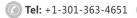
Product Code	CSB-PA01405A0Rb
Storage	Upon receipt, store at -20°C or -80°C. Avoid repeated freeze.
Uniprot No.	P35579
Immunogen	Recombinant Human Myosin-9 protein (2-241AA)
Raised In	Rabbit
Species Reactivity	Human
Tested Applications	ELISA, IHC, IF; Recommended dilution: IHC:1:20-1:200, IF:1:50-1:200
Form	Liquid
Conjugate	Non-conjugated
Storage Buffer	Preservative: 0.03% Proclin 300 Constituents: 50% Glycerol, 0.01M PBS, PH 7.4
Purification Method	>95%, Protein G purified
Isotype	IgG
Clonality	Polyclonal
Alias	Myosin-9 (Cellular myosin heavy chain, type A) (Myosin heavy chain 9) (Myosin heavy chain, non-muscle IIa) (Non-muscle myosin heavy chain A) (NMMHC-A) (Non-muscle myosin heavy chain IIa) (NMMHC II-a) (NMMHC-IIA), MYH9
Species	Human
Research Area	Signal Transduction
Target Names	MYH9
Image	Immunohistochemistry of paraffin-embedded



Immunohistochemistry of paraffin-embedded human kidney tissue using CSB-PA01405A0Rb at dilution of 1:100



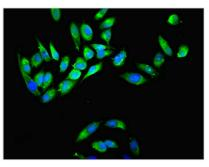
CUSABIO TECHNOLOGY LLC











Immunofluorescent analysis of Hela cells using CSB-PA01405A0Rb at dilution of 1:100 and Alexa Fluor 488-congugated AffiniPure Goat Anti-Rabbit IgG(H+L)