












NOS3 Antibody

Product Code	CSB-PA020137
Storage	Upon receipt, store at -20°C or -80°C. Avoid repeated freeze.
Uniprot No.	P29474
Immunogen	Synthesized peptide derived from Human NOS3 around the non- phosphorylation site of S1179.
Raised In	Rabbit
Species Reactivity	Human,Mouse,Rat
Tested Applications	WB,IF,ELISA;WB:1/500-1/2000.IF:1/200-1/1000.ELISA:1/10000
Form	Liquid
Conjugate	Non-conjugated
Storage Buffer	Liquid in PBS containing 50% glycerol, 0.5% BSA and 0.02% sodium azide.
Purification Method	The antibody was affinity-purified from rabbit antiserum by affinity-chromatography using epitope-specific immunogen.
Isotype	IgG
Alias	NOS3; Nitric oxide synthase; endothelial; Constitutive NOS; cNOS; EC-NOS; Endothelial NOS; eNOS; NOS type III; NOSIII
Species	Homo sapiens (Human)
Target Names	NOS3

Image




Western Blot analysis of A549 cells using NOS3 Polyclonal Antibody













Western Blot analysis of A549 cells using NOS3 Polyclonal Antibody



Western blot analysis of mouse-brain lysis using NOS3 antibody.



Western blot analysis of mouse-brain lysis using NOS3 antibody.