

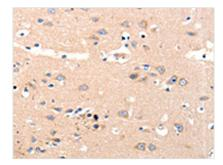
Image





OLR1 Antibody

Product Code	CSB-PA212407
Storage	Upon receipt, store at -20°C or -80°C. Avoid repeated freeze.
Uniprot No.	P78380
Immunogen	Synthetic peptide of Human OLR1
Raised In	Rabbit
Species Reactivity	Human, Mouse
Tested Applications	ELISA,WB,IHC;ELISA:1:1000-1:5000,WB:1:500-1:2000,IHC:1:10-1:50
Relevance	This gene encodes a low density lipoprotein receptor that belongs to the C-type lectin superfamily. This gene is regulated through the cyclic AMP signaling pathway. The encoded protein binds, internalizes and degrades oxidized low-density lipoprotein. This protein may be involved in the regulation of Fasinduced apoptosis. This protein may play a role as a scavenger receptor. Mutations of this gene have been associated with atherosclerosis, risk of myocardial infarction, and may modify the risk of Alzheimer's disease. Alternate splicing results in multiple transcript variants.
Form	Liquid
Conjugate	Non-conjugated
Storage Buffer	-20°C, pH7.4 PBS, 0.05% NaN3, 40% Glycerol
Purification Method	Antigen affinity purification
Isotype	IgG
Species	Homo sapiens (Human)
Target Names	OLR1



The image on the left is immunohistochemistry of paraffin-embedded Human brain tissue using CSB-PA212407(OLR1 Antibody) at dilution 1/12, on the right is treated with synthetic peptide. (Original magnification: x200)

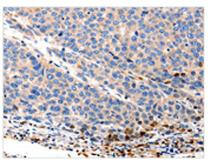













The image on the left is immunohistochemistry of paraffin-embedded Human liver cancer tissue using CSB-PA212407(OLR1 Antibody) at dilution 1/12, on the right is treated with synthetic peptide. (Original magnification: ×200)



Gel: 12%SDS-PAGE, Lysate: 40 µg, Lane 1-2: Mouse brain tissue, Mouse lung tissue, Primary antibody: CSB-PA212407(OLR1 Antibody) at dilution 1/250, Secondary antibody: Goat anti rabbit IgG at 1/8000 dilution, Exposure time: 30 seconds