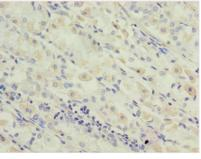


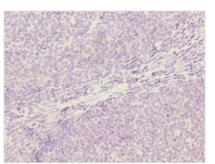
🕜 Tel: +1-301-363-4651 🛛 🖂 Email: cusabio@cusabio.com 🙆 Website: www.cusabio.com 🍙

## **OXSM** Antibody

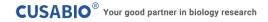
Product Code	CSB-PA868340LA01HU
Storage	Upon receipt, store at -20°C or -80°C. Avoid repeated freeze.
Uniprot No.	Q9NWU1
Immunogen	Recombinant Human 3-oxoacyl-[acyl-carrier-protein] synthase, mitochondrial protein (78-345AA)
Raised In	Rabbit
Species Reactivity	Human
Tested Applications	ELISA, IHC; Recommended dilution: IHC:1:20-1:200
Form	Liquid
Conjugate	Non-conjugated
Storage Buffer	Preservative: 0.03% Proclin 300 Constituents: 50% Glycerol, 0.01M PBS, PH 7.4
Purification Method	>95%, Protein G purified
Isotype	lgG
Clonality	Polyclonal
Alias	3-oxoacyl-[acyl-carrier-protein] synthase, mitochondrial (EC 2.3.1.41) (Beta- ketoacyl-ACP synthase), OXSM
Immunogen Species	Homo sapiens (Human)
Research Area	Cardiovascular
Target Names	OXSM
Image	Immunohistochemistry of paraffin-embedded



Immunohistochemistry of paraffin-embedded human gastric cancer using CSB-PA868340LA01HU at dilution of 1:100



Immunohistochemistry of paraffin-embedded human tonsil tissue using CSB-PA868340LA01HU at dilution of 1:100



1



## **CUSABIO TECHNOLOGY LLC**

🕜 Tel: +1-301-363-4651 🛛 🖂 Email: cusabio@cusabio.com 🥃 Website: www.cusabio.com 🧹

