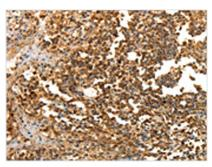




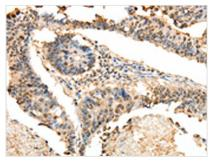


LRP12 Antibody

Product Code	CSB-PA978774
Storage	Upon receipt, store at -20°C or -80°C. Avoid repeated freeze.
Uniprot No.	Q9Y561
Immunogen	Fusion protein of Human LRP12
Raised In	Rabbit
Species Reactivity	Human, Mouse
Tested Applications	ELISA,WB,IHC;ELISA:1:1000-1:5000,WB:1:200-1:1000,IHC:1:25-1:100
Form	Liquid
Conjugate	Non-conjugated
Storage Buffer	-20°C, pH7.4 PBS, 0.05% NaN3, 40% Glycerol
Purification Method	Antigen affinity purification
Isotype	IgG
Alias	low density lipoprotein receptor-related protein 12
Immunogen Species	Homo sapiens (Human)
Target Names	LRP12
Image	The image on the left is immunohisteehemistry of



The image on the left is immunohistochemistry of paraffin-embedded Human tonsil tissue using CSB-PA978774(LRP12 Antibody) at dilution 1/25, on the right is treated with fusion protein. (Original magnification: x200)



The image on the left is immunohistochemistry of paraffin-embedded Human colon cancer tissue using CSB-PA978774(LRP12 Antibody) at dilution 1/25, on the right is treated with fusion protein. (Original magnification: x200)




CUSABIO TECHNOLOGY LLC

🕜 Tel: +1-301-363-4651 🛛 Email: cusabio@cusabio.com 🕒 Website: www.cusabio.com 🥑







Gel: 8%SDS-PAGE, Lysate: 40 μ g, Lane: Human liver cancer tissue, Primary antibody: CSB-PA978774(LRP12 Antibody) at dilution 1/200, Secondary antibody: Goat anti rabbit IgG at 1/8000 dilution, Exposure time: 10 minutes