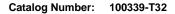
Noggin / NOG Antibody, Rabbit PAb, Antigen Affinity Purified

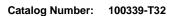




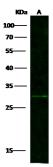
GENERAL INFORMATION	
Immunogen:	A synthetic peptide corresponding to the N-terminus of the Human Noggin/NOG
Preparation	Produced in rabbits immunized with a synthetic peptide corresponding to the N-terminus of the Human Noggin/NOG, and purified by antigen affinity chromatography.
Ig Type:	Rabbit IgG
Specificity:	Human Mouse (Species predicted to react based on 100% sequence homology)
Formulation:	0.2 µm filtered solution in PBS
Storage:	This antibody can be stored at $2^{\circ}\text{C-8}^{\circ}\text{C}$ for one month without detectable loss of activity. Antibody products are stable for twelve months from date of receipt when stored at -20°C to -80°C . Preservative-Free. Sodium azide is recommended to avoid contamination (final concentration 0.05%-0.1%). It is toxic to cells and should be disposed of properly. Avoid repeated freeze-thaw cycles.
APPLICATIONS	
Applications:	WB
RECOMMENDED CONCENTRATION	
Western Blot	WB: 1:500-1:1000

Please Note: Optimal concentrations/dilutions should be determined by the end user.

Noggin / NOG Antibody, Rabbit PAb, Antigen Affinity Purified







Anti-NOG rabbit polyclonal antibody at 1:500 dilution

Lane A: HEK293 Whole Cell Lysate

Lysates/proteins at 30 µg per lane. Secondary Goat Anti-Rabbit IgG H&L (Dylight800) at 1/10000 dilution.

Developed using the Odyssey technique. Performed under reducing conditions.

Predicted band size:26 kDa Observed band size:30 kDa